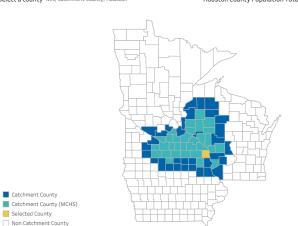


Midwest County Profile

Selected County: Houston County, MN

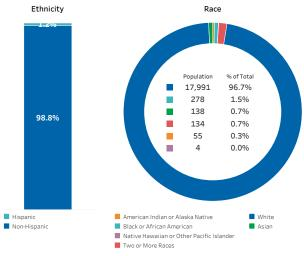


Population by County Select a county MN, Catchment County, Housto Houston County Population Total: 18,600



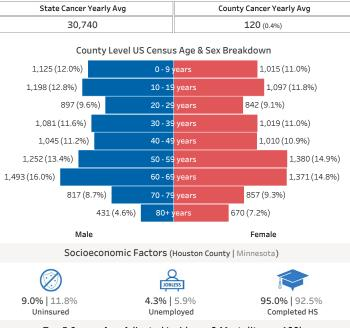
Risk Factors (Houston County | Minnesota)





Cancer Metrics by Type of Cancer

Cancer Type	Cancer Incidence 5-Yr Age-Adjusted per 100k	Mortality 5-Yr Age-Adjusted per 100k
Breast Prostate Lung & Bronchus Melanoma of the Skin Colon & Rectum Uterus Bladder Non-Hodgkin Lymphoma Kidney & Renal Pelvis Pancreas Leukemia Thyroid Ovary Cervix Esophagus Stomach Liver & Bile Duct Brain & ONS Oral Cavity & Pharynx Uncategorized	$145.8 \\ 104.0 \\ 43.9 \\ 38.0 \\ 27.5 \\ 25.1 \\ 22.2 \\ 22.0 \\ 16.9 \\ 16.6 \\ 14.6 \\ 11.5 \\ 11.0 \\ 6.4 \\ 5.9 \\ 4.0 \\ 3.9 \\ 3.8 \\ 0.0 \\ 0$	8.7 24.2 30.7 2.6 3.3 2.2 3.8 4.3 4.0 12.3 8.3 0.7 6.5 2.2 3.4 1.6 4.7 6.2 2.0 0.0



Cancer Incidence & County Population Pyramid

Top 5 Cancer Age-Adjusted Incidence & Mortality per 100k

Cancer Type

Cancer Incidence (5-Yr Avg)

United States

State

Mortality (5-Yr Avg)

Cancer Screening (Age-Adjusted Prevalence) *

County

Cervical Women aged 21-65 years who reported being up-to-date with cervical cancer screening	County	85.9%
	State	77.2%
	Target	84.3%
Mammography Women aged 50-74 years who reported Mammogram in 2 years	County	75.4%
	State	79.0%
	Target	80.5%
Colorectal Adults aged 50-75 years who reported being up-to-date with colorectal cancer screening	County	68.4%
	State	76.6%
	Target	74.4%

Data Sources: Incidence and Mortality from State Cancer Profiles (for FL, AZ, WI, IA. MN data from MN Dept. of Health), Risk Factors & Screening from CDC, SES from County Health Ranking, US Population data from census.gov Cancer Incidence is a yearly average based on a 5-yr period from (2015-2019), Mortality is a yearly average based on a 5-yr period from (2016-2029) *Target information from Healthy People 2030 Preventive Cancer Care Objectives