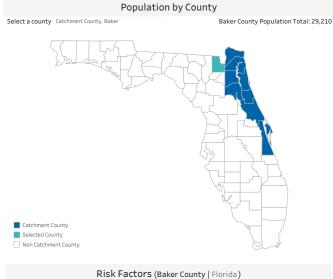


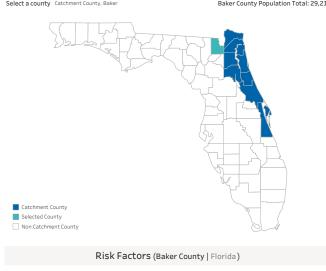
Florida County Profile

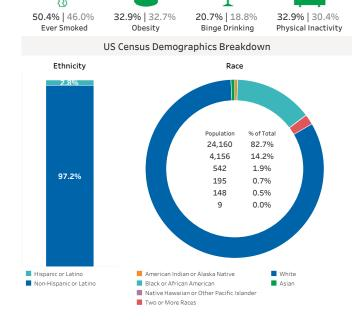
Selected County: Baker County

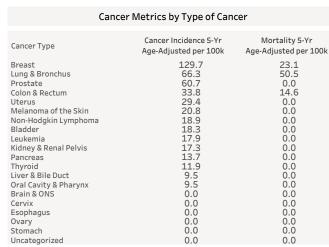
134,730





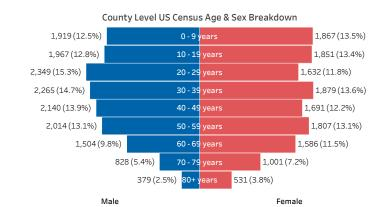




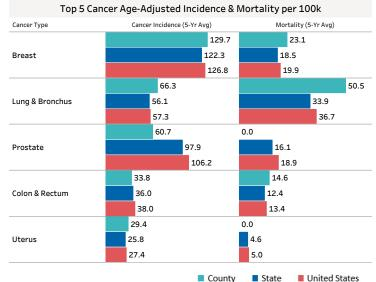


Cancer Incidence & County Population Pyramid State Cancer Yearly Avg County Cancer Yearly Avg

137 (0.1%)







Cancer Screening (Age-Adjusted Prevalence) *		
Cervical Women aged 21-65 years who reported being up-to-date with cervical cancer screening	County	82.6%
	State	77.5%
	Target	84.3%
Mammography Women aged 50-74 years who reported Mammogram in 2 years	County	68.7%
	State	78.8%
	Target	80.5%
Colorectal Adults aged 50-75 years who reported being up-to-date with colorectal cancer screening	County	64.1%
	State	74.3%
	Target	74.4%

Data Sources: Incidence and Mortality from State Cancer Profiles (for FL, AZ, WI, IA. MN data from MN Dept. of Health), Risk Factors & Screening from CDC, SES from County Health Ranking, US Population data from census.gov Cancer Incidence is a yearly average based on a 5-yr period from (2015-2016), Mortality is a yearly average based on a 5-yr period from (2016-2020)
*Target information from Healthy People 2030 Preventive Cancer Care Objectives